





# STRONG, POWERFUL AND AGILE.



Powerful performance, agility and market leading innovations make the XT Enduro Series the best lawn tractors Cub Cadet has ever built.

Designed for the expert gardener the XT Enduro Series boasts the tightest turning circle on the market, especially useful if your lawn has obstacles such as trees and shaped beds.

The power and performance of the XT Enduro will allow you to finish your work faster and with better results - meeting and exceeding your high expectations.

## OUR TOP 5 MARKET LEADING FEATURES

1.

#### MARKET LEADING CUTTING, COLLECTING AND MULCHING 3-IN-1 SYSTEM

3-in-1 option means that you have the choice between collecting the clippings, or discharging them out the back. You also have the option to buy an additional mulch kit as an accessory.





## THE SMALLEST TURNING CIRCLE ON THE MARKET

Unbeatable efficiency even in confined spaces thanks to innovative TIGHT TURN XTREME Technology on all XT2 models.

2.

3.

## ULTRA-STURDY, CORROSION-RESISTANT FRAME

Ultra-rigid frame for top durability.





## PERFECTLY MATCHED TRANSMISSION AND ENGINE POWER

Optimal drive system and the most powerful engine in its class.

4.

5.

## ULTRA-RELIABLE V-BELT DESIGN

Improved V-belt design reduces belt tension ensuring longer belt life and impressive stability. The XT2 PS117i and XT3 QS137 tractors are also equipped with a welded fabricated mowing deck.



## Cub Cadet

## MORE GREAT FEATURES THAT MAKE YOUR MOWING EASIER



### GRASS BAG WITH ELECTRONIC EMPTYING

At the touch of a button, the grass bag lifts up and tips the cuttings out, even when the bag is full. (Fitted on XT2 PR106ie & XT3 QR106e).



#### DIAGONAL ADJUSTABLE SEAT

The seat can be adjusted to suit you and provide pure comfort whilst you mow.



#### **POWERFUL KAWASAKI V-TWIN ENGINE**

A two-cylinder engine for challenging terrain. Ultra-smooth running with low fuel consumption.

#### XT MODELS WITH KAWASAKI V-TWIN ENGINES:

XT2 PR95, XT2 QR106, XT2 PS107, XT2 PS117, XT3 QS127, XT3 QS137, XT3 QR106e



#### **USB SOCKET**

You can charge your phone while mowing using the multifunction socket on the XT2 and XT3 models.



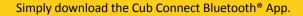
#### **MEMORY CURSOR**

A cutting height memory cursor which displays your most frequently used and/or favorite cutting heights.



## CUB CADET APP – THE SMART WAY TO STAY CONNECTED

Want to know when your next oil change is due, when the blades need to be replaced, or how many operating hours your XT lawn tractor has clocked up?





Use your smart phone to view the operating status and any maintenance information about your Cub Cadet XT2 or XT3 lawn tractor. You can even charge your phone while mowing using the multifunction socket on these models.



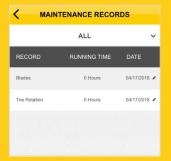
#### **OPERATORS MANUAL**

Direct online access to the manual for your XT lawn tractor.



#### OPERATING HOUR COUNTER

The operating hour counter tells you how many hours your XT lawn tractor has worked.



### MAINTENANCE SCHEDULES

Various maintenance schedules inform you how many operating hours remain until the oil, air filter and blades need changing. You can also check the battery charge status here.



#### LOCAL DEALERSHIPS

Find out where your nearest Cub Cadet dealership is and how to get there.



## DESIGNED FOR FUEL EFFICIENCY AND RELIABLE PERFORMANCE

## THE CUB CADET EFI ENGINE -

#### A WHOLE HOST OF BENEFITS

- Lower fuel costs (uses up to 25% less than carburetor engines that deliver comparable performance) saving you both time and money when you refuel.
- Large engine displacement for miles of mowing power: 679 cm<sup>3</sup>.
- Engine no longer requires a manual choke.
   Simply take a seat, push the start button and get mowing.
- Improved driving characteristics (cold running performance, power consumption, no afterburning or continued running).
- Less servicing required thanks to direct fuel injection. No carburetor to drain, so you save on maintenance.
- Eco-friendly due to reduced emissions.
- Simple troubleshooting and diagnostic system for direct fuel injection lets dealers service models faster.

THE FOLLOWING XT MODELS FEATURE THE CUB CADET EFI ENGINE: XT2 PR106ie, XT2 PS117i







## WHICH XT ENDURO TO CHOOSE? THE XT ENDURO SERIES™ AT A GLANCE









#### MARKET LEADING CUTTING, COLLECTING AND MULCHING SYSTEM

- All-new grass collecting system and the rear-discharge mowing decks.
- With twice the grass-catching of previous Cub Cadet lawn tractors.
- Best direct collect rear discharge on the market.
- Push-button switch-on.

#### **320 LITRE BAG CAPACITY**

#### 360 LITRE BAG CAPACITY

#### HYDROSTATIC V-BELT

#### HYDROSTATIC POWER TRANSMISSION

Smooth drive system – simply put your foot on the pedal and go

#### **POWERFUL CUB CADET ENGINE**

reliable and high performance engine (XT1 OS96, XT1 OS107, XT1 OR95, XT1 OR106)

#### EFFICIENT CUB CADET EFI V-TWIN ENGINE

2-cylinder engine (XT2 PR106ie, XT2 PS117i)

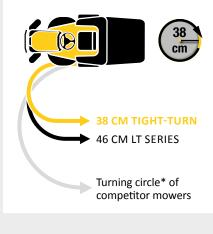
#### KAWASAKI V-TWIN ENGINE

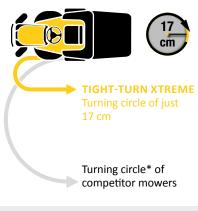
(XT2 PR95, XT2 QR106, XT2 PS107, XT2 PS117)

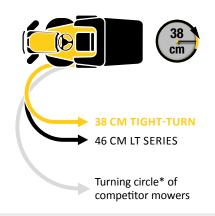
#### **KAWASAKI V-TWIN ENGINE**

2-cylinder engine for difficult terrain, ultra-smooth running and low fuel consumption (XT3 QS127, XT3 QS137, XT3 QR106e)

#### **EASIEST STEERING SYSTEM ON THE MARKET**







#### **CUB CONNECT BLUETOOTH® APP**

ELECTRIC GRASS BAG LIFTER for XT2 PR106ie & XT3 QR106e

**KEY START** 

#### **PUSH BUTTON START**

SOLID, WELDED MOWING DECK for XT2 PS117i & XT3 QS137

12V MULTI-FUNCTION CHARGING SOCKET; CHARGE BATTERIES AND MOBILE DEVICES WHILE YOU DRIVE

#### ANTI-DUST GRASS BAG SYSTEM AVAILABLE AS AN OPTIONAL EXTRA

#### ANTI-DUST SYSTEM

Rear discharge with multi-layer dust apron included in accessories. The apron protects against flying grass and dirt

#### **ALL-GROUND TRACTION SYSTEM**

Perfect traction even on heavy ground – thanks to mechanical differential lock

<sup>\*</sup>The turning circle of a lawn tractor involves marking the position of the left rear wheel while the tractor completes a 360-degree circle (on plain ground). Now you measure the distance between the mark and the actual position of the left rear wheel again. Half this distance is the turning circle – included in all product specifications.



#### **KEY BENEFITS**



#### **MODELS AVAILABLE**





#### **KEY BENEFITS**



**DIAGONAL ADJUSTABLE SEAT** Individually adaptable pure comfort for all users.



**MECHANICALLY SUPPORTED CUTTING HEIGHT ADJUSTMENT** 

Quickly and easily select the perfect setting.



#### **PUSH BUTTON BLADE START**

Activate the cutting blades safely and more efficiently.

#### **HYDROSTATIC DRIVE SYSTEM**

Smooth drive system for precise mowing simply put your foot on the pedal and go.

#### **MODELS AVAILABLE**



#### **XT2 PR95**

Cutting width:	95 cm / 38"
Mowing area:	6,000 m <sup>2</sup> /h
Grass bag capacity:	320
Engine:	Kawasaki, V-TWIN dual cylinder
Engine displacement:	603 cm³
Drive:	Hydrostatic
<b>Cutting height adjustment:</b>	12 positions



#### **XT2 QR106**

Cutting width:	106 cm / 42"
Mowing area:	8,000 m <sup>2</sup> /h
Grass bag capacity:	320
Engine:	Kawasaki, V-TWIN dual cylinder
Engine displacement:	726 cm <sup>3</sup>
Drive:	Hydrostatic
Cutting height adjustment:	12 positions



Cutting width:	106 cm / 42"
Mowing area:	8,000 m <sup>2</sup> /h
Grass bag capacity:	320 I, electric bag lift
Engine:	EFI Cub Cadet, V-TWIN dual cylinder
Engine displacement:	679 cm³
Drive:	Hydrostatic
Cutting height adjustment:	12 positions



#### **XT2 PS107**

107 cm / 42"
8,500 m <sup>2</sup> /h
200 I optional
Kawasaki, V-TWIN dual cylinder
603 cm <sup>3</sup>
Hydrostatic
12 positions



#### **XT2 PS117**

Cutting width:	117 cm / 46"
Mowing area:	9,000 m <sup>2</sup> /h
Grass bag capacity:	200 I optional
Engine:	Kawasaki, V-TWIN dual cylinder
Engine displacement:	603 cm <sup>3</sup>
Drive:	Hydrostatic
<b>Cutting height adjustment:</b>	12 positions



#### XT2 PS117i

Cutting width:	117 cm / 46", welded mowing deck
Mowing area:	9,000 m <sup>2</sup> /h
Grass bag capacity:	200 l optional
Engine:	EFI Cub Cadet, V-TWIN dual cylinder
Engine displacement:	679 cm³
Drive:	Hydrostatic
<b>Cutting height adjustment:</b>	12 positions







## MAXIMUM STRENGTH AND POWER FOR THE TOUGHEST TASKS

Designed to meet the toughest and most demanding conditions, driven by true power packages and equipped with ultra-strong components – the Cub Cadet XT3 are the ultimate lawn tractors. The XT3 range are brimming with power, capable of mowing dense grass and transporting larger loads including a mechanical differential lock that provides optimum traction however tough the terrain.



#### **KEY BENEFITS**



#### **MODELS AVAILABLE**



The Bluetooth® wordmark and logo are registered trademarks of Bluetooth SIG, Inc.



	XT1 OS96	XT1 OS107	XT1 OR95
ENGINE			
Engine type	Cub Cadet	Cub Cadet	Cub Cadet
Engine displacement	547 cm³	547 cm³	547 cm³
Rated power	6.1 kW / 2,050 min <sup>-1</sup>	9.4 kW / 2,400 min <sup>-1</sup>	6.2kW / 2,100 min <sup>-1</sup>
Cylinders	Single	Single	Single
Tank volume (capacity)	11.4	11.4	11.4
DRIVE SYSTEM			
Transmission	Hydrostatic	Hydrostatic	Hydrostatic
Speeds	Infinitely variable (f/r)	Infinitely variable (f/r)	Infinitely variable (f/r)
Control	Foot pedal control	Foot pedal control	Foot pedal control
Cruise control	Standard	Standard	Standard
CUTTING SYSTEM			
Mowing area in m <sup>2</sup> /h	6,000	8,000	5,500
Cutting width	96 cm / 38"	107 cm / 42"	95 cm / 38"
Cutting height (min-max)	25–100 mm	25–100 mm	25–100 mm
Cutting options	3-in-1 option	3-in-1 option	3-in-1 option
Number of blades	2	2	2
Deck engagement	Electric PTO	Electric PTO	Electric PTO
Deck height positions	12	12	12
Deck wheels	4 rounded deck wheels	4 rounded deck wheels	4 rounded deck wheels
Wash nozzle/Mulch Kit/ mulching blade	-/Standard/Standard	Standard/Standard/Standard	Standard /(196-551-000)/ (196-561-000)
DISCHARGE SYSTEM			(130 301 000)
Bag (capacity)/accessory no.	200 I optional/(OEMR190-180A)	200 l optional/(19A30003100)	320 I / (196-555-603 Anti-Dust-System)
Bag lever/hardtop	-/-	-/-	Rounded ergo telescopic handle/ synthetic material
Bag full indicator/grass deflector	-/Standard	-/Standard	Deluxe w Blade Shutoff/196-552-000
FRAME			
Front axle	Heavy-duty cast-iron	Heavy-duty cast-iron	Heavy-duty cast-iron
Front bumper	Single Tube	Single Tube	Single Tube
Turning circle	TIGHT TURN 38 cm / 15"	TIGHT TURN 38 cm / 15"	TIGHT TURN 38 cm / 15"
Wheel size (f/r)	15" x 6" Turf Saver / 20" x 8"	15" x 6" Turf Saver / 20" x 8"	15" x 6" Turf Saver / 18" x 9,5"
Wheel bearings	Sleeve bearings	Sleeve bearings	Sleeve bearings
Frame	Fully robotically-welded frame	Fully robotically-welded frame	Fully robotically-welded frame
ELECTRIC			
Headlights	LED	LED	LED
Bluetooth® App	-	<u>-</u>	-
COMFORT			
Seat type	High Back Seat Cub Cadet	High Back Seat Cub Cadet	High Back Seat Cub Cadet
Seat adjustment	Lever, angled, 10 slide	Lever, angled, 10 slide	Lever, angled, 10 slide
Steering wheel	Ergo Soft-Grip	Ergo Soft-Grip	Ergo Soft-Grip
Toolbox/Cupholder	Standard/Standard	Standard/Standard	Standard/Standard
12 V plug	-	-	-
Mow in reverse (RevTEK™)	Standard	Standard	Standard
DIMENSIONS			
LpA/LwA/LwAg (dB)	88/98/100	88/98/100	88/98/100
Vibration value body/K-factor	1 / 0.5 m/s <sup>2</sup>	1 / 0.5 m/s <sup>2</sup>	1 / 0.5 m/s²
Vibration value hand/arm / K-factor	5 / 1.5 m/s <sup>2</sup>	5 / 1.5 m/s <sup>2</sup>	5 / 1.5 m/s²
Dimensions (L/W/H)	175 cm / 124 cm / 110 cm	175 cm / 134 cm / 110 cm	245 cm / 100 cm / 118 cm
Net weight	195 kg	195 kg	235 kg
Model number	13A8A1CF603	13A8A1CS603	13B8A1CB603
EAN	4 008423 872224		

## ENDURO SERIES™

	XT1 OR106	XT2 PR95	XT2 QR106
ENGINE			
Engine type	Cub Cadet	Kawasaki	Kawasaki
Engine displacement	547 cm <sup>3</sup>	603 cm³	726 cm³
Rated power	6.6 kW / 2,250 min <sup>-1</sup>	9.3 kW / 2,150 min <sup>-1</sup>	11.6 kW/ 2,100 min <sup>-1</sup>
Cylinders	Single	V-TWIN dual cylinder	V-TWIN dual cylinder
Tank volume (capacity)	11.4	11.4	11.4
DRIVE SYSTEM			
Transmission	Hydrostatic	Hydrostatic	Hydrostatic
Speeds	Infinitely variable (f/r)	Infinitely variable (f/r)	Infinitely variable (f/r)
Control	Foot pedal control	Foot pedal control	Foot pedal control
Cruise control	Standard	Standard	Standard
CUTTING SYSTEM	-		
Mowing area in m <sup>2</sup> /h	7,500	6,000	8,000
Cutting width	106 cm / 42"	95 cm / 38"	106 cm / 42"
Cutting height (min-max)	25–100 mm	25–100 mm	25–100 mm
Cutting options	3-in-1 option	3-in-1 option	3-in-1 option
Number of blades	2	2	2
Deck engagement	Electric PTO	Electric PTO	Electric PTO
Deck height positions	12	12	12
Deck wheels	4 rounded deck wheels	4 rounded deck wheels	4 rounded deck wheels
Wash nozzle/Mulch Kit/ mulching blade	Standard/(196-550-000)/ (196-560-000)	Standard/(196-551-000)/ (196-561-000)	Standard/(196-550-000)/ (196-560-000)
DISCHARGE SYSTEM	(130 300 000)	(130 301 000)	(130 300 000)
	3201/(196-555-603	320   / (196-555-603	320   / (196-555-603
Bag (capacity)/accessory no.	Anti-Dust-System)  Rounded ergo telescopic handle/	Anti-Dust-System)  Rounded ergo telescopic handle/	Anti-Dust-System) Rounded ergo telescopic handle/
Bag lever/hardtop	synthetic material	synthetic material	synthetic material
Bag full indicator/grass deflector	Deluxe w Blade Shutoff/196-552-000	Deluxe w Blade Shutoff/196-552-000	Deluxe w Blade Shutoff/196-552-000
FRAME			
Front axle	Heavy-duty cast-iron	Heavy-duty cast-iron	Heavy-duty cast-iron
Front bumper	Single Tube	Loop	Loop
Turning circle	TIGHT TURN 38 cm / 15"	TIGHT TURN XTREME 17 cm / 6.6"	TIGHT TURN XTREME 17 cm / 6.6"
Wheel size (f/r)	15" x 6" Turf Saver / 18" x 9.5"	15" x 6" Turf Saver / 18" x 9.5"	15" x 6" Turf Saver / 18" x 9.5"
Wheel bearings	Sleeve bearings	Sleeve bearings	Sleeve bearings
Frame	Fully robotically-welded frame	Fully robotically-welded frame	Fully robotically-welded frame
ELECTRIC	150	150	150
Headlights	LED	LED	LED
Bluetooth® App	-	Standard	Standard
COMFORT	High Book Cook Cok Code	Libela Darah Carat Code Cardat	High Book Coat Cub Codet
Seat type	High Back Seat Cub Cadet	High Back Seat Cub Cadet	High Back Seat Cub Cadet
Seat adjustment	Lever, angled, 10 slide	Lever, angled, 10 slide	Lever, angled, 10 slide
Steering wheel	Ergo Soft-Grip	Ergo Soft-Grip	Ergo Soft-Grip
Toolbox/Cupholder	Standard/Standard	Standard/Standard	Standard/Standard
12 V plug	-	Standard	Standard
Mow in reverse (RevTEK™)	Standard	Standard	Standard
DIMENSIONS	99/09/100	99/09/100	99/09/100
LpA/LwA/LwAg (dB) Vibration value	88/98/100 1 / 0.5 m/s²	88/98/100 1 / 0.5 m/s²	88/98/100 1 / 0.5 m/s²
body/K-factor Vibration value			·
hand/arm / K-factor Dimensions (L/W/H)	5 / 1.5 m/s <sup>2</sup> 245 cm / 110 cm / 118 cm	5 / 1.5 m/s <sup>2</sup> 250 cm / 100 cm / 118 cm	5 / 1.5 m/s <sup>2</sup> 250 cm / 110 cm / 118 cm
1			
Net weight Model number	258 kg 13B8A1CR603	254 kg 13BGA1CB603	253 kg 13BFA1CR603
Wiodel Hulliber			
EAN	<b>                                   </b>	<b>                                   </b>	



	XT2 PR106ie	XT2 PS107	XT2 PS117
ENGINE			
Engine type	Cub Cadet EFI	Kawasaki	Kawasaki
Engine displacement	679 cm³	603 cm³	603 cm³
Rated power	9.9 kW/ 2,150 min <sup>-1</sup>	10.4 kW 2,250 min <sup>-1</sup>	11.8 kW / 2,600 min <sup>-1</sup>
Cylinders	V-TWIN dual cylinder	V-TWIN dual cylinder	V-TWIN dual cylinder
Tank volume (capacity)	9.5 l	11.4	11.4
DRIVE SYSTEM			
Transmission	Hydrostatic	Hydrostatic	Hydrostatic
Speeds	Infinitely variable (f/r)	Infinitely variable (f/r)	Infinitely variable (f/r)
Control	Foot pedal control	Foot pedal control	Foot pedal control
Cruise control	Standard	Standard	Standard
CUTTING SYSTEM			
Mowing area in m <sup>2</sup> /h	8,000	8,500	9,000
Cutting width	106 cm / 42"	107 cm / 42"	117 cm / 46"
Cutting height (min-max)	25–100 mm	25–100 mm	25–100 mm
Cutting options	3-in-1 option	3-in-1 option	3-in-1 option
Number of blades	2	2	2
Deck engagement	Electric PTO	Electric PTO	Electric PTO
Deck height positions	12	12	12
Deck wheels	4 rounded deck wheels	4 rounded deck wheels	4 rounded deck wheels
Wash nozzle/Mulch Kit/ mulching blade	Standard/(196-550-000)/ (196-560-000)	Standard/Standard/Standard	Standard/Standard/Standard
DISCHARGE SYSTEM			
Bag (capacity)/accessory no.	320 l, electric bag lift/ (Anti-Dust-System 196-555-603)	200 l optional/(19A30003100)	200 l optional/(19A30003100)
Bag lever/hardtop	Rounded ergo telescopic handle/ synthetic material	-/-	-/-
Bag full indicator/grass deflector	Deluxe w Blade Shutoff /(196-552-000)	-/Standard	-/Standard
FRAME			
Front axle	Heavy-duty cast-iron	Heavy-duty cast-iron	Heavy-duty cast-iron
Front bumper	Loop	Loop	Loop
Turning circle	TIGHT TURN XTREME 17 cm / 6.6"	TIGHT TURN XTREME 17 cm / 6.6"	TIGHT TURN XTREME 17 cm / 6.6"
Wheel size (f/r)	15" x 6" Turf Saver / 18" x 9.5"	15" x 6" Turf Saver / 20" x 8"	15" x 6" Turf Saver / 20" x 8"
Wheel bearings	Sleeve bearings	Sleeve bearings	Sleeve bearings
Frame	Fully robotically-welded frame	Fully robotically-welded frame	Fully robotically-welded frame
ELECTRIC			
Headlights	LED	LED	LED
Bluetooth® App	Standard	Standard	Standard
COMFORT			
Seat type	High Back Seat Cub Cadet	High Back Seat Cub Cadet	High Back Seat Cub Cadet
Seat adjustment	Lever, angled, 10 slide	Lever, angled, 10 slide	Lever, angled, 10 slide
Steering wheel	Ergo Soft-Grip	Ergo Soft-Grip	Ergo Soft-Grip
Toolbox/Cupholder	Standard/Standard	Standard/Standard	Standard/Standard
12 V plug	Standard	Standard	Standard
Mow in reverse (RevTEK™)	Standard	Standard	Standard
DIMENSIONS	00/00/100	60/00/100	20/20/20
LpA/LwA/LwAg (dB)	88/98/100	88/98/100	88/98/100
Vibration value body/K-factor	1 / 0.5 m/s <sup>2</sup>	1 / 0.5 m/s <sup>2</sup>	1 / 0.5 m/s <sup>2</sup>
Vibration value hand/arm / K-factor	5 / 1.5 m/s²	5 / 1.5 m/s²	5 / 1.5 m/s²
Dimensions (L/W/H)	250 cm / 110 cm / 118 cm	180 cm / 134 cm / 110 cm	180 cm / 146 cm / 110 cm
Net weight	253 kg	210 kg	215 kg
Model number	13BZA1CR603	13AGA1CS603	13AGA1CT603
EAN	4 008423 881899		<b>                                   </b>

## ENDURO SERIES

#### **XT2 PS117i**

	X12 P311/1	
ENGINE		
Engine type	Cub Cadet EFI	
Engine displacement	679 cm³	
Rated power	12.6 kW / 2,600 min <sup>-1</sup>	
Cylinders	V-TWIN dual cylinder	
Tank volume (capacity)	9.5	
DRIVE SYSTEM		
Transmission	Hydrostatic	
Speeds	Infinitely variable (f/r)	
Control	Foot pedal control	
Cruise control	Standard	
CUTTING SYSTEM	- Canadia	
Mowing area in m <sup>2</sup> /h	9,000	
Cutting width	117 cm / 46"	
Cutting height (min-max)	25–100 mm	
Cutting options	3-in-1 option	
Number of blades	2	
Deck engagement	Electric PTO	
Deck height positions	12	
Deck wheels	4 rounded deck wheels	
Wash nozzle/Mulch Kit/		
mulching blade	Standard/Standard/Standard	
DISCHARGE SYSTEM		
Bag (capacity)/accessory no.	200   optional/(19A30003100)	
Bag lever/hardtop	-/-	
Bag full indicator/grass deflector	-/Standard	
FRAME		
Front axle	Heavy-duty cast-iron	
Front bumper	Loop	
Turning circle	TIGHT TURN XTREME 17 cm / 6.6"	
Wheel size (f/r)	15" x 6" Turf Saver / 20" x 8"	
Wheel bearings	Sleeve bearings	
Frame	Fully robotically-welded frame	
ELECTRIC		
Headlights	LED	
Bluetooth® App	Standard	
COMFORT		
Seat type	High Back Seat Cub Cadet	
Seat adjustment	Lever, angled, 10 slide	
Steering wheel	Ergo Soft-Grip	
Toolbox/Cupholder	Standard/Standard	
12 V plug	Standard	
Mow in reverse (RevTEK™)	Standard	
DIMENSIONS	20/20/100	
LpA/LwA/LwAg (dB)	88/98/100	
Vibration value body/K-factor	1 / 0.5 m/s²	
Vibration value hand/arm / K-factor	5 / 1.5 m/s²	
Dimensions (L/W/H)	180 cm / 144 cm / 110 cm	
Net weight	230 kg	
Model number	13BZA1CN603	



Engine type Kawasaki Kawasaki Kawasaki Engine displacement 726 cm³ 726 cm³  Rated power 12.7 kW / 2,300 min⁻¹ 15.7 kW / 2,900 min⁻¹  Cylinders V-TWIN dual cylinder V-TWIN dual cylinder  Tank volume (capacity) 11.4 l 11.4 l  DRIVE SYSTEM  Transmission Hydrostatic, All-Ground Traction System Hydrostatic, All-Ground Traction System Speeds Infinitely variable (f/r)	m
Engine displacement       726 cm³       726 cm³         Rated power       12.7 kW / 2,300 min¹       15.7 kW / 2,900 min¹         Cylinders       V-TWIN dual cylinder       V-TWIN dual cylinder         Tank volume (capacity)       11.4 l       11.4 l         DRIVE SYSTEM       Transmission       Hydrostatic, All-Ground Traction System       Hydrostatic, All-Ground Traction System         Speeds       Infinitely variable (f/r)       Infinitely variable (f/r)	m
Rated power 12.7 kW / 2,300 min <sup>-1</sup> 15.7 kW / 2,900 min <sup>-1</sup> Cylinders V-TWIN dual cylinder V-TWIN dual cylinder  Tank volume (capacity) 11.4 l 11.4 l  DRIVE SYSTEM  Transmission Hydrostatic, All-Ground Traction System Hydrostatic, All-Ground Traction System Speeds Infinitely variable (f/r) Infinitely variable (f/r)	m
Cylinders     V-TWIN dual cylinder     V-TWIN dual cylinder       Tank volume (capacity)     11.4 l     11.4 l       DRIVE SYSTEM       Transmission     Hydrostatic, All-Ground Traction System     Hydrostatic, All-Ground Traction System       Speeds     Infinitely variable (f/r)     Infinitely variable (f/r)	m
Tank volume (capacity)     11.4 l       DRIVE SYSTEM       Transmission     Hydrostatic, All-Ground Traction System     Hydrostatic, All-Ground Traction System       Speeds     Infinitely variable (f/r)     Infinitely variable (f/r)	m
DRIVE SYSTEM       Transmission     Hydrostatic, All-Ground Traction System     Hydrostatic, All-Ground Traction System       Speeds     Infinitely variable (f/r)     Infinitely variable (f/r)	m
Transmission         Hydrostatic, All-Ground Traction System         Hydrostatic, All-Ground Traction System           Speeds         Infinitely variable (f/r)         Infinitely variable (f/r)	m
Speeds   Infinitely variable (f/r)   Infinitely variable (f/r)	m
Control Foot pedal control Foot pedal control	
Cruise control Standard Standard	
CUTTING SYSTEM	
Mowing area in m <sup>2</sup> /h 8,000 10,000	
Cutting width         106 cm / 42"         127 cm / 50"	
Cutting height (min-max)         25–100 mm         25–100 mm	
Cutting options   3-in-1 option   3-in-1 option	
Number of blades 2 3	
Deck engagement         Electric PTO         Electric PTO	
Deck height positions 12 12	
Deck wheels   4 rounded deck wheels   4 rounded deck wheels	
Wash nozzle/Mulch Kit/ mulching blade Standard/(196-550-000/196-560-000) Standard/Standard/Standard	
DISCHARGE SYSTEM	
Bag (capacity)/accessory no. 360 l/electric bag lift and 200 l optional/(19A30018100) Anti-Dust-System	
Bag lever/hardtop Rounded ergo telescopic handle/ -/- synthetic material -/-	
Bag full indicator/grass deflectorDeluxe w Blade Shutoff/(196-552-000)-/Standard	
FRAME	
Front axle Heavy-duty cast-iron Heavy-duty cast-iron	
Front bumper Bull Bar Bull Bar	
Turning circle TIGHT TURN 38 cm / 15" TIGHT TURN 38 cm / 15"	
<b>Wheel size</b> (f/r) 15" x 6" Turf Saver / 18" x 9.5" 16" x 6.5-8" Turf Saver /22" x 9.5"	
Wheel bearings Sleeve bearings Ball bearings	
Frame Fully robotically-welded frame Fully robotically-welded frame	
ELECTRIC	
Headlights LED LED	
Bluetooth® App Standard Standard	
COMFORT	
Seat type High Back Seat Cub Cadet/Armrests High Back Seat Cub Cadet/Armrest	
Seat adjustment Lever, angled, 10 slide Lever, angled, 10 slide	
Steering wheelErgo Soft-GripErgo Soft-Grip	
Toolbox/Cupholder         Standard/Standard         Standard/Standard	
12 V plug Standard Standard	
Mow in reverse (RevTEK™)   Standard   Standard	
DIMENSIONS	
<b>LpA/LwA/LwAg</b> (dB) 88/98/100 93/103/105	
Vibration value body/K-factor 1 / 0.5 m/s <sup>2</sup> 1 / 0.5 m/s <sup>2</sup>	
Vibration value hand/arm / K-factor 5 / 1.5 m/s <sup>2</sup> 5 / 1.5 m/s <sup>2</sup>	
<b>Dimensions</b> (L/W/H) 267 cm / 110 cm / 118 cm 197 cm / 155 cm / 110 cm	
Net weight 268 kg 260 kg	
Model number13BIA5CR60314AIA5CQ603	
EAN 4 008423 881950 4 008423 872545	

#### **XT3 QS137**

ENGINE		
Engine type	Kawasaki	
Engine displacement	726 cm³	
Rated power	16.2 kW / 3,000 min <sup>-1</sup>	
Cylinders	V-TWIN dual cylinder	
Tank volume (capacity)	11.4	
DRIVE SYSTEM		
Transmission	Hydrostatic, All-Ground Traction System	
Speeds	Infinitely variable (f/r)	
Control	Foot pedal control	
Cruise control	Standard	
CUTTING SYSTEM		
Mowing area in m <sup>2</sup> /h	11,000	
Cutting width	137 cm / 54"	
Cutting height (min-max)	25–100 mm	
Cutting options	3-in-1 option	
Number of blades	3	
Deck engagement	Electric PTO	
Deck height positions	12	
Deck wheels	4 rounded deck wheels	
Wash nozzle/Mulch Kit/		
mulching blade	Standard/Standard/Standard	
DISCHARGE SYSTEM		
Bag (capacity)/accessory no.	200 l optional/(19A30018100)	
Bag lever/hardtop	-/-	
bug icvery naratop	,	
Bag full indicator/grass deflector	-/Standard	
FRAME		
Front axle	Heavy-duty cast-iron	
Front bumper	Bull Bar	
Turning circle	TIGHT TURN 38 cm / 15"	
Wheel size (f/r)	16" x 6.5-8" Turf Saver /22" x 9.5"	
	Ball bearings	
Wheel bearings	24 56485	
Wheel bearings Frame	Fully robotically-welded frame	
-	· ·	
Frame	· ·	
Frame ELECTRIC	Fully robotically-welded frame	
Frame  ELECTRIC  Headlights	Fully robotically-welded frame  LED	
Frame  ELECTRIC  Headlights  Bluetooth® App	Fully robotically-welded frame  LED	
Frame  ELECTRIC  Headlights  Bluetooth® App  COMFORT	Fully robotically-welded frame  LED  Standard	
Frame  ELECTRIC  Headlights  Bluetooth® App  COMFORT  Seat type	Fully robotically-welded frame  LED  Standard  High Back Seat Cub Cadet/Armrests	
Frame  ELECTRIC  Headlights  Bluetooth® App  COMFORT  Seat type  Seat adjustment	Fully robotically-welded frame  LED  Standard  High Back Seat Cub Cadet/Armrests  Lever, angled, 10 slide	
Frame  ELECTRIC  Headlights Bluetooth® App  COMFORT  Seat type Seat adjustment Steering wheel	Fully robotically-welded frame  LED  Standard  High Back Seat Cub Cadet/Armrests  Lever, angled, 10 slide  Ergo Soft-Grip	
Frame  ELECTRIC  Headlights  Bluetooth® App  COMFORT  Seat type  Seat adjustment  Steering wheel  Toolbox/Cupholder	Fully robotically-welded frame  LED Standard  High Back Seat Cub Cadet/Armrests Lever, angled, 10 slide Ergo Soft-Grip Standard/Standard	
Frame  ELECTRIC  Headlights  Bluetooth® App  COMFORT  Seat type  Seat adjustment  Steering wheel  Toolbox/Cupholder  12 V plug	Fully robotically-welded frame  LED Standard  High Back Seat Cub Cadet/Armrests Lever, angled, 10 slide Ergo Soft-Grip Standard/Standard Standard	
Frame  ELECTRIC  Headlights  Bluetooth® App  COMFORT  Seat type  Seat adjustment  Steering wheel  Toolbox/Cupholder  12 V plug  Mow in reverse (RevTEK™)	Fully robotically-welded frame  LED Standard  High Back Seat Cub Cadet/Armrests Lever, angled, 10 slide Ergo Soft-Grip Standard/Standard Standard	
Frame  ELECTRIC  Headlights  Bluetooth® App  COMFORT  Seat type  Seat adjustment  Steering wheel  Toolbox/Cupholder  12 V plug  Mow in reverse (RevTEK™)  DIMENSIONS	Fully robotically-welded frame  LED Standard  High Back Seat Cub Cadet/Armrests Lever, angled, 10 slide Ergo Soft-Grip Standard/Standard Standard Standard	
Frame  ELECTRIC  Headlights  Bluetooth® App  COMFORT  Seat type  Seat adjustment  Steering wheel  Toolbox/Cupholder  12 V plug  Mow in reverse (RevTEK™)  DIMENSIONS  LpA/LwA/LwAg (dB)	Fully robotically-welded frame  LED Standard  High Back Seat Cub Cadet/Armrests Lever, angled, 10 slide Ergo Soft-Grip Standard/Standard Standard Standard 93/103/105	
Frame  ELECTRIC  Headlights  Bluetooth® App  COMFORT  Seat type  Seat adjustment  Steering wheel  Toolbox/Cupholder  12 V plug  Mow in reverse (RevTEK™)  DIMENSIONS  LpA/LwA/LwAg (dB)  Vibration value body/K-factor	Fully robotically-welded frame  LED Standard  High Back Seat Cub Cadet/Armrests Lever, angled, 10 slide Ergo Soft-Grip Standard/Standard Standard Standard 93/103/105 1 / 0.5 m/s²	
Frame  ELECTRIC  Headlights  Bluetooth® App  COMFORT  Seat type  Seat adjustment  Steering wheel  Toolbox/Cupholder  12 V plug  Mow in reverse (RevTEK™)  DIMENSIONS  LpA/LwA/LwAg (dB)  Vibration value body/K-factor  Vibration value hand/arm / K-factor	Fully robotically-welded frame  LED Standard  High Back Seat Cub Cadet/Armrests Lever, angled, 10 slide Ergo Soft-Grip Standard/Standard Standard Standard 93/103/105 1 / 0.5 m/s² 5 / 1.5 m/s²	
Frame  ELECTRIC  Headlights  Bluetooth® App  COMFORT  Seat type  Seat adjustment  Steering wheel  Toolbox/Cupholder  12 V plug  Mow in reverse (RevTEK™)  DIMENSIONS  LpA/LwA/LwAg (dB)  Vibration value body/K-factor  Vibration value hand/arm / K-factor  Dimensions (L/W/H)	Fully robotically-welded frame  LED Standard  High Back Seat Cub Cadet/Armrests Lever, angled, 10 slide Ergo Soft-Grip Standard/Standard Standard Standard  93/103/105 1 / 0.5 m/s² 5 / 1.5 m/s² 197 cm / 167 cm / 110 cm	
Frame  ELECTRIC  Headlights  Bluetooth® App  COMFORT  Seat type  Seat adjustment  Steering wheel  Toolbox/Cupholder  12 V plug  Mow in reverse (RevTEK™)  DIMENSIONS  LpA/LwA/LwAg (dB)  Vibration value body/K-factor  Vibration value hand/arm / K-factor  Dimensions (L/W/H)  Net weight  Model number	Fully robotically-welded frame  LED Standard  High Back Seat Cub Cadet/Armrests Lever, angled, 10 slide Ergo Soft-Grip Standard/Standard Standard Standard  93/103/105 1 / 0.5 m/s² 5 / 1.5 m/s² 197 cm / 167 cm / 110 cm 270 kg  14AIASCA603	
Frame  ELECTRIC  Headlights  Bluetooth® App  COMFORT  Seat type  Seat adjustment  Steering wheel  Toolbox/Cupholder  12 V plug  Mow in reverse (RevTEK™)  DIMENSIONS  LpA/LwA/LwAg (dB)  Vibration value body/K-factor  Vibration value hand/arm / K-factor  Dimensions (L/W/H)  Net weight	Fully robotically-welded frame  LED Standard  High Back Seat Cub Cadet/Armrests Lever, angled, 10 slide Ergo Soft-Grip Standard/Standard Standard Standard  93/103/105 1 / 0.5 m/s² 5 / 1.5 m/s² 197 cm / 167 cm / 110 cm 270 kg	



# COMPREHENSIVE RANGE OF ACCESSORIES FOR XT LAWN TRACTORS

The extensive range of Cub Cadet accessories will help to meet all your gardening requirements and means you can use your XT lawn tractor all year round.



#### **LAWN TRACTOR ACCESSORIES**



#### STEEL CARGO CARRYING PLATFORM FOR XT SERIES SIDE DISCHARGE

- Folds vertically and locks into place
- Easy to install thanks to the FastAttach™ System
- Max. weight: 36 kg
- Suitable for XT1 OS96, XT1 OS107, XT2 PS107, XT2 PS117, XT2 PS117, XT3 QS127 and XT3 QS137 side dischargers



Mod. no.: 19A30029100



#### **ELECTRIC SPREADER FOR XT SERIES SIDE DISCHARGE**

- Easy to install thanks to the FastAttach™ System
- Can be switched on/off from the driver's seat
- Capacity: 45 kg
- Suitable for XT1 OS96, XT1 OS107, XT2 PS107, XT2 PS117, XT2 PS117, XT3 QS127 and XT3 QS137 side dischargers



Mod. no.: 19A30028100



#### LAWN TRACTOR COVER L/XL

Size L: for small and medium sized lawn tractors

4 008423 806441 Mod. no.: 2024-U1-0003

Size XL: for large-sized and rear discharge lawn tractors

4 008423 823882

4"008423"823882" Mod. no.: 2024-U1-0004



#### **MULCH KITS**

Mulch Kit (without blades) for models XT1 OR106, XT2 QR106, XT2 PR106ie and XT3 QR106. Mulching blades option available (196-560-000)

4 008423 875652 Mod. no.: 196-550-000

Mulch Kit (without blades) for models XT1 OR95, XT2 PR95 and XT3 QR95.
Mulching blades option available (196-561-000)

4 008423 875669 Mod. no.: 196-551-000

## Cub Cadet.

	GRASS BAGS		
Cub Cadet	Anti-Dust-System for 360 litre grass collection system, XT3 Series	4 008423 874976 Mod. no.: 196-553-603	
	Anti-Dust-System for 320 litre grass collection system, XT1 and XT2 Series	4 008423 875089 Mod. no.: 196-555-603	
	Twin bagger, 200 litre, for 96 cm / 107 cm decks of LT1 NS96, LT2 NS96 and LT3 PS107	4 008423 815849 Mod. no.: OEM-190-180A	
	Twin bagger, 200 litre, for 96 cm decks of XT Series	4 008423 883350 Mod. no.: OEMR190-180A	
	Twin bagger for 200 litre, for 107 / 117 cm decks of XT Series	0 043033 547708 Mod. no.: 19A30003100	
	Twin bagger for 200 litre, for 107 / 117 cm, with variable tube, inspection window and FastAttach™ System, for XT Series	4 008423 879636 Mod. no.: 19A30030100	
	Triple bagger 210 litre, for 127 / 137 cm decks of XT Series	0 037049 957286 Mod. no.: 19A30018100	
DEFLECTORS			
	Rear deflector for all XT Series rear discharge models (for XT2 PR106ie & XT3 QR106e order number is ED-DEFLECT)	4 008423 875676 Mod. no.: 196-552-000	
	Rear deflector for LT1 NR76, LT1 NR92, LT2 NR92 and LT3 PR105 rear discharge models	4 008423 836097 Mod. no.: 196-750A678	
	FRONT BUMPER		
	Front Bumper Kit with FastAttach™ fits all XT Series lawn tractors	4 008423 809046 Mod. no.: OEM-196B603	
	Front Bumper Single, XT Series	4 008423 876086 Mod. no.: 196-562-000	
	Front Bumper Loop, XT Series	4 008423 876093 Mod. no.: 196-563-000	
	Front Bumper Bull Bar, XT Series	4 056494 171210 Mod. no.: 196-564-000	

Mod. no.: 196-564-000

#### ENDURO SERIES™



#### **AGRICULTURAL TYRES**

Chevron style rear wheels 18" x 9.5". Set consists of 2 complete wheels. Fits all tractors with either 18" or 20" rear wheels. Not approved for XT3 models.





TYRE CHAINS	
For 20" x 8" wheels incl. adapter	4 008423 824797 Mod. no.: 196-658-699
For 18" x 9.5" wheels incl. adapter	4 008423 813678 Mod. no.: 196-898-699
For XT 18" x 8.5" wheels	0 037049 945559 Mod. no.: 490-241-0021
For XT 22" x 9", 5" x 12" and 23" x 9", 5" x 12" wheels	0 037049 945597 Mod. no.: 490-241-0025



ADDITIONAL XT ACCESSORIES		
Armrests for XT Series	4 <sup>008423</sup> 876055	Mod. no.: 196-564-603
Battery charger for XT Series	4 008423 835694	Mod. no.: 196-967-678
Electrical grass bag emptying mechanism for XT Series rear discharge system. Only suitable for 2018 and later models.	4 008423 882025	Mod. no.: 196-570-600
Fuel canister, 10 litre	4 008423 877540	Mod. no.: 196-558-603



### **WARRANTY**

Cub Cadet offers a three year domestic user warranty across the entire range of garden machinery. This is great news for both customers and dealers, inspiring confidence in the quality and reliability of Cub Cadet products.

Details of terms and conditions can be found at www.cubcadet.co.uk.



For further information please contact your local Cub Cadet dealer

Text and photographs, specifications of dimensions and performance are composed with greatest care. The correctness of the information cannot be guaranteed, especially it is not guaranteed that the products comply with the images regarding colour, form and equipment or that the products comply with the proportion of the images. The engine horsepower information provided by the engine manufacturer is to be used for comparison purposes only. Amendments due to misprints or errors are reserved. Please see the operator's manual and the warning labels posted on the vehicle itself for more details.



CubCadet\_uk



@CubCadet\_uk

#### **Cub Cadet Supported by Barrus**

E. P. Barrus Ltd, Glen Way, Launton Road, Bicester, Oxfordshire. OX26 4UR Tel: 01869 363658 Fax: 08714 290936 www.cubcadet.co.uk

